UNIVERSITY OF CALGARY

FACULTY OF SCIENCE

MIDTERM EXAMINATION

CHEMISTRY 353

THURSDAY MARCH 9th, 2023

READ ALL THE INSTRUCTIONS CAREFULLY

PLEASE WRITE YOUR NAME, STUDENT I.D. NUMBER ON <u>BOTH</u> YOUR BLUE BOOKLET AND OPTICAL SCORE ANSWER SHEET. ENTER VERSION NUMBER 1 ON THE OPTICAL SCORE ANSWER SHEET

The exam consists of **Parts 1 - 7**, each of which should be attempted. Note that some Parts provide you with a choice of questions, *e.g.* answer any 5 out of 6. These will be graded in numerical order until the required number have been completed, regardless of whether they are right or wrong. **Parts 1 - 4** will be computer graded, and **Parts 5, 6 and 7** are to be answered **IN BLUE OR BLACK INK IN THE BLUE BOOKLET PROVIDED**. A periodic table (with atomic numbers and atomic weights) and spectroscopic data tables are included with this examination paper.

Parts 1 - 4 consist of a series of multiple choice questions numbered 1 - 34 which are to be answered on the optical score answer sheet. Indicate your answer by blackening out the appropriate space(s) A, B, C, D or E on the answer sheet. Use a soft / dark pencil only and <u>not ink</u>. In some cases it is required that you indicate <u>multiple</u> items for a complete and/or correct answer by blackening out more than one space. In some other cases more than five options are available and some of these also require more than one space to be blackened out. For an example, an option specified as AB requires that you blacken out <u>both</u> space A and space B. Part marks may be awarded in some of the questions. Incorrect answers must be erased <u>cleanly</u>.

Molecular models are permitted during the exam; calculators are also permitted, *but NOT* programmable calculators. Absolutely no other electronic devices are allowed.



16% PART 1: RELATIVE PROPERTIES

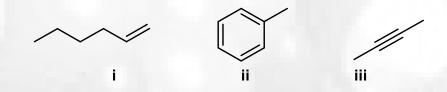
ANSWER ANY EIGHT (8) OF QUESTIONS 1-10.

Arrange the items in each of the questions in this section in DECREASING ORDER (*i.e.* greatest first) with respect to the indicated property.

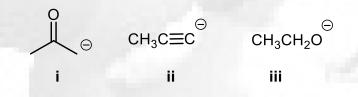
Use the following code to indicate your answers.

Α.	i > ii > iii	D.	ii > iii > i
В.	i > iii > ii	E.	iii > i > ii
C.	ii > i > iii	AB.	iii > ii > i

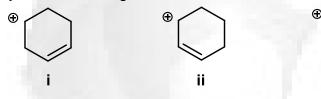
1. The relative reactivity of each of the following towards H₂ / Pd:



2. The relative basicity of the following anions :



3. The relative stability of the following carbocations:

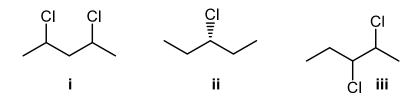


4. The relative lengths of the indicated CC bonds:



iii

5. The number of configurational isomers of each of the following:

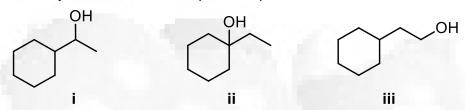


(c) Dept of Chemistry, University of Calgary

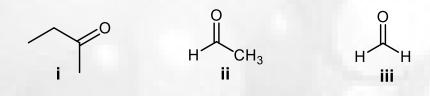
Use the following code to indicate your answers.

Α.	i > ii > iii	D.	ii > iii > i
Β.	i > iii > ii	Ε.	iii > i > ii
C .	ii > i > iii	AB.	iii > ii > i

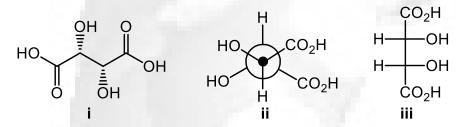
6. The relative yields of each of the following products from the reaction of cyclohexylethene with BH₃ followed by the normal work-up with aq. NaOH / H₂O₂:



7. The number of alpha-H in each of the following:



8. The specific rotations of each of the following molecules given that (R,R)-2,3dihydroxybutanedioic acid $[\alpha]_D = +12.7$:



9. The relative reactivity of each of the following towards 1-hexene:



10. The relative yields of an alkan-2-ol from the reactions of each of the following with (1) BH₃/THF then (2) aq. H₂O₂ / NaOH:

$$\begin{array}{cccc} \mathsf{CH}_3\mathsf{HC}{=}\mathsf{CH}\mathsf{CH}_3 & \mathsf{CH}_3\mathsf{HC}{=}\mathsf{CH}\mathsf{CH}_2\mathsf{CH}_3 & \mathsf{CH}_3\mathsf{C}{\equiv}\mathsf{CC}(\mathsf{CH}_3)_3 \\ \\ \mathbf{i} & \mathbf{ii} & \mathbf{iii} \end{array}$$

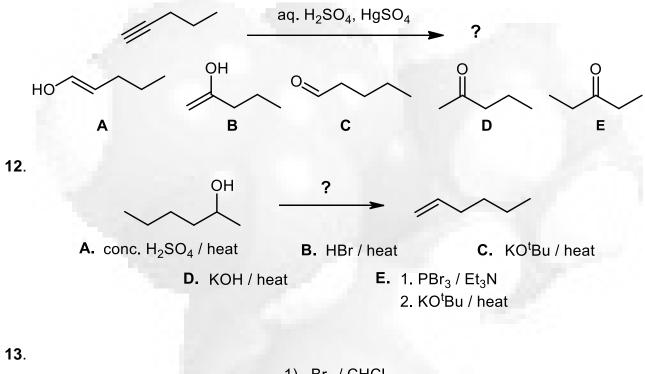
14% PART 2: STARTING MATERIALS, REAGENTS AND PRODUCTS

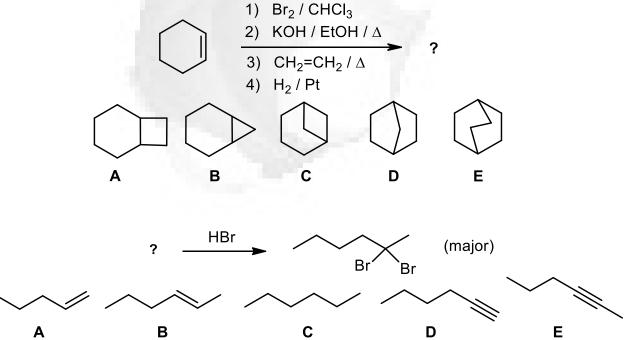
ANSWER ANY SEVEN (7) OF QUESTIONS 11-18.

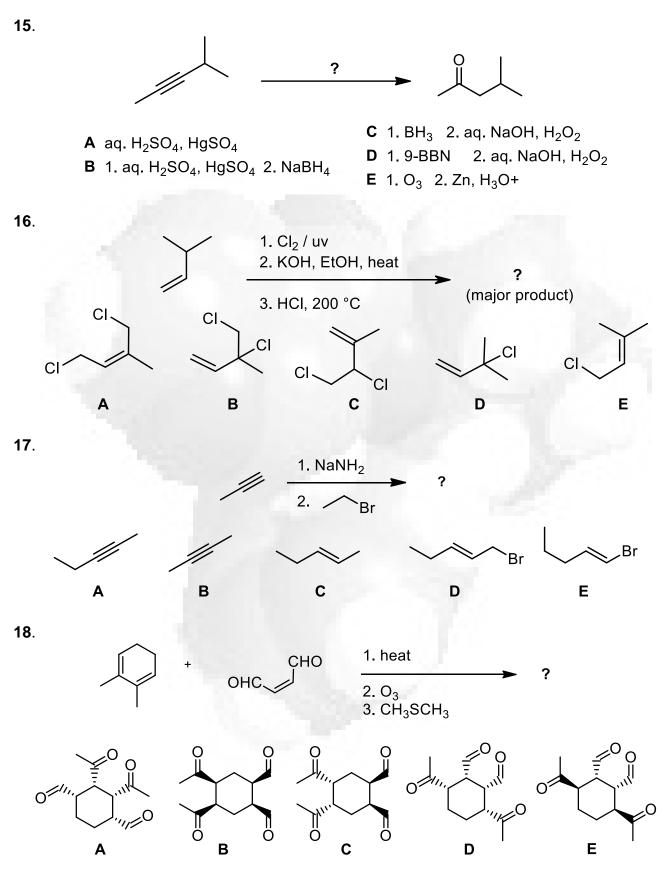
For each of questions 11-18 select the MISSING component (the starting material, the product or the reagents) required in order to BEST complete each of the reaction schemes.

11.

14.





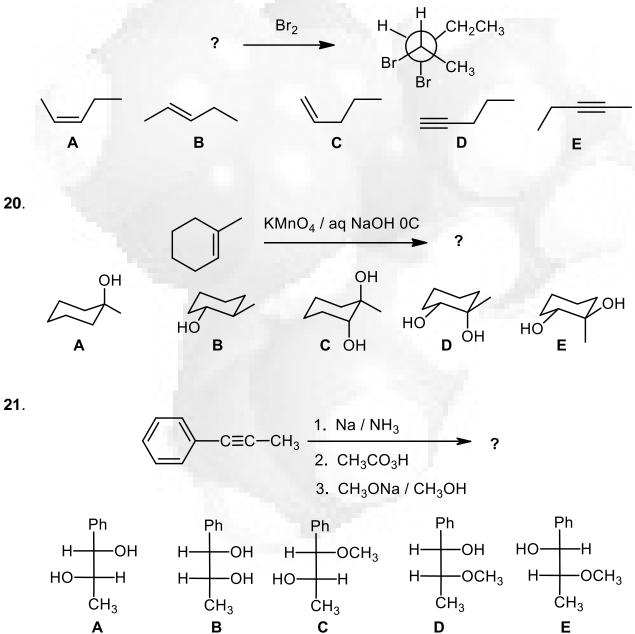


18% PART 3: REGIOCHEMISTRY and STEREOCHEMISTRY OF REACTIONS

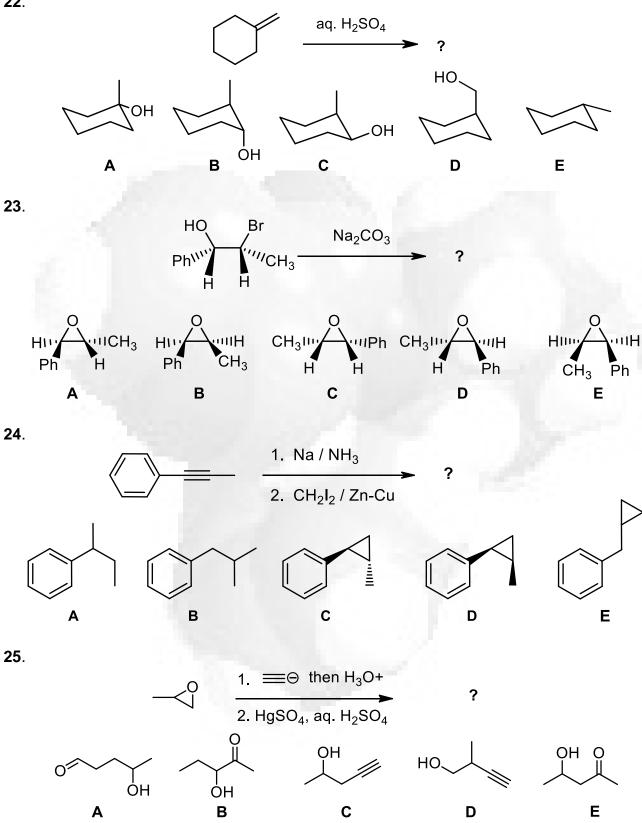
ANSWER ANY SIX (6) OF QUESTIONS 19-25.

For each of the questions 19-25, select the MISSING component (the starting material, the product or the reagents) required in order to BEST complete each of the reaction schemes.

19.



22.

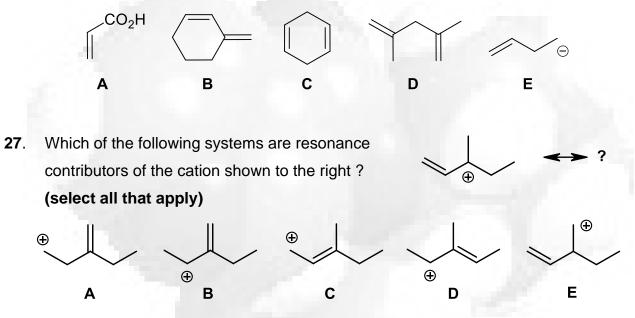


16% PART 4: PI SYSTEMS

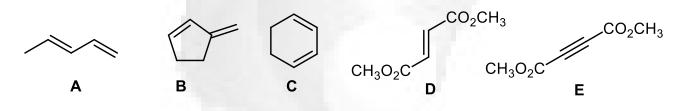
ANSWER ANY EIGHT (8) of the questions 26 - 34.

For each of the questions 26-34 select the appropriate answer from the answers provided. In some cases more than one selection may be required for full credit.

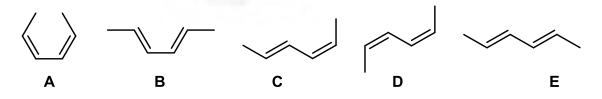
26. Which of the following contain conjugated systems? (select all that apply)



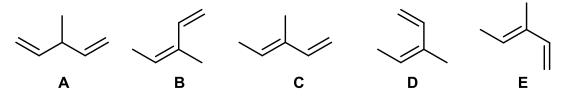
28. Which of the following is the most reactive towards methyl propenoate:



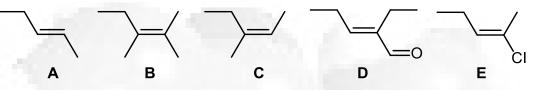
29. Which of the following isomers has the lowest energy as drawn?



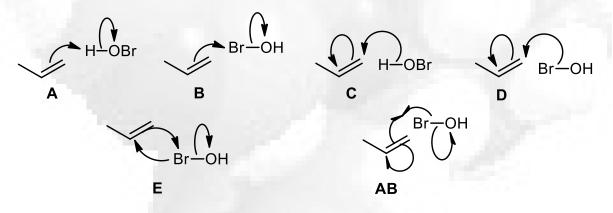
30. Which of the following molecules is the s-cis form of (3E)-3-methylpenta-1,3-diene?



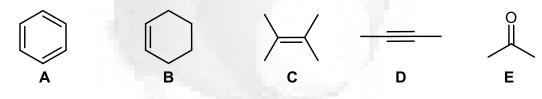
31. Which of the following molecules would be named as *cis*? (select all that apply)



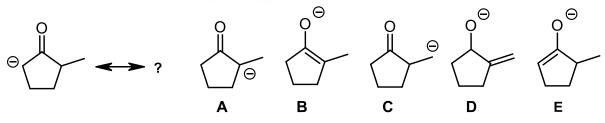
32. Which of the following **best** represents a step in the mechanism of the reaction of propene with HOBr ?



33. Which of the following systems would normally react with H₂ / Pd / CaCO₃ / quinoline (select all that apply) ?



34. Which of the following systems are resonance contributors of the anion shown below ? (select all that apply)

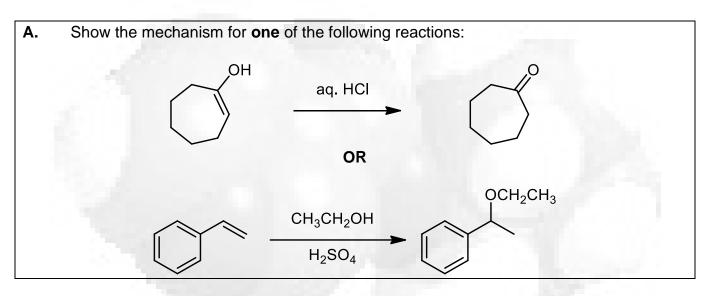


10% PART 5: MECHANISMS

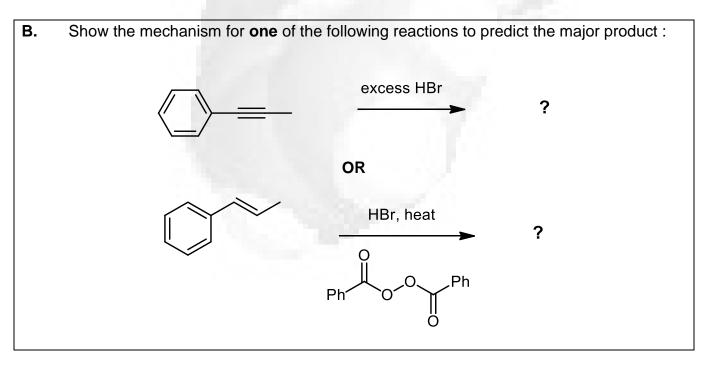
ANSWER TWO (2) QUESTIONS, ONE FROM PART A and ONE FROM PART B

WRITE YOUR ANSWER IN THE BOOKLET PROVIDED

Draw curly arrow mechanisms to explain the following reactions / observations. No other reagents are required.



AND



15% PART 6: SYNTHESIS

ANSWER THREE (3) QUESTIONS, ONE FROM EACH OF PART A, B AND C.

WRITE YOUR ANSWERS IN THE BLUE BOOKLET PROVIDED.

Design an efficient synthesis for THREE (3) of the following target molecules

SHOW YOUR ANSWER AS <u>A STEPWISE REACTION SCHEME</u> SHOWING THE **REAGENTS REQUIRED AND PRODUCT OF EACH STEP.**

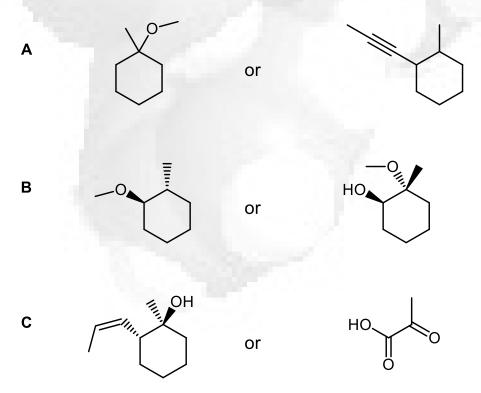
DO NOT SHOW MECHANISMS (i.e. curly arrow mechanisms are NOT required)

Allowed starting materials and reagents :

Methanol

Any hydrocarbons with 3 or less C atoms

Any solvents or reagents that do not contribute **carbon** atoms to the final structure.



11% PART 7: STRUCTURE DETERMINATION

WRITE YOUR ANSWER IN THE BLUE BOOKLET PROVIDED

Use the information in the following paragraph to answer the questions below.

Hydrocarbon **A** (C₆H₁₀, IR absorption at about 1650 cm⁻¹) was reacted with CH₃CO₃H and gave **B** as the major product.

B was then reacted with methyl magnesium bromide (CH₃MgBr) in tetrahydrofuran (THF) followed by an aqueous acid work-up to give product **C**.

When **C** was heated with concentrated sulfuric acid, it gave **D** as the major product.

D was then reacted with ozone, followed by H₂O₂ work-up to give heptane-2,6-dione.

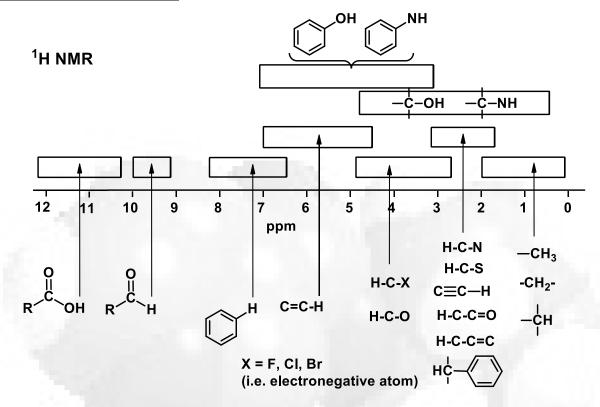
B and C contain chiral centers and each are formed as racemic mixtures.

- Identify the compounds A D (structures are sufficient)
- Give the IUPAC name for compound **D**.

*** THE END ***

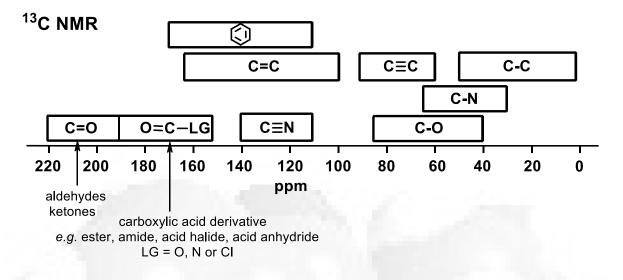
IRH / DD / W23

SPECTROSCOPIC TABLES

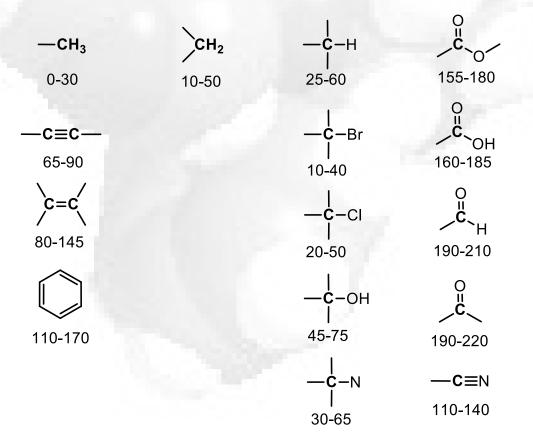


¹H NMR CHARACTERISTIC CHEMICAL SHIFTS / ppm

R =	methyl	methylene	methyne		
	−CH ₃	-CH ₂ -	–ĊH	other	
R-C-	0.9	1.4	1.5	sp ³ C -OH	1-5
R /				sp ³ C -NH	1-3
)c=c∕	1.6	2.3	2.6	С≡сн	2.5
	2.1	2.4	2.5)c=c(H	4.5-6.5
	2.2	2.5	2.9	н-{	6.5-8
R-	2.3	2.7	3.0	0 " R ^{^C} \H	9-10
R–Br	2.7	3.3	4.1	0 U	
R–CI	3.1	3.4	4.1	_В ∕ ^с ∕он	9-12
R-0—	3.3	3.4	3.7		



¹³C NMR CHARACTERISTIC CHEMICAL SHIFTS / ppm



INFRA-RED GROUP ABSORPTION FREQUENCIES

	<u>TY</u>	PE OF VIBRATION	FREQUENCY (cm ⁻¹)	WAVELENGTH (µ)	INTENSITY (1)
C–H	Alkanes	(stretch)	3000-2850	3.33-3.51	S
	–CH ₃	(bend)	1450 and 1375	6.90 and 7.27	m
	CH ₂	(bend)	1465	6.83	m
	Alkenes	(stretch)	3100-3000	3.23-3.33	m
		(bend)	1700-1000	5.88-10.0	S
	Aromatics	(stretch)	3150-3050	3.17-3.28	S
		(out-of-plane bend)	1000-700	10.0-14.3	S
	Alkyne	(stretch)	ca. 3300	ca.3.03	S
	Aldehyde		2900-2800	3.45-3.57	w
			2800-2700	3.57-3.70	w
C–C	Alkane	not usually useful			
C=C	Alkene		1680-1600	5.95-6.25	m-w
	Aromatic		1600-1400	6.25-7.14	m-w
C≡C	Alkyne		2250-2100	4.44-4.76	m-w
C=O	Aldehyde		1740-1720	5.75-5.81	S
	Ketone		1725-1705	5.80-5.87	S
	Carboxylic acid		1725-1700	5.80-5.88	S
	Ester		1750-1730	5.71-5.78	S
	Amide		1700-1640	5.88-6.10	S
	Anhydride		ca. 1810	ca. 5.52	s
			ca. 1760	ca. 5.68	S
	Acyl chloride		1800	5.55	S
C-0	Alcohols, Ethers	s, Esters,			
	Carboxylic acids	5	1300-1000	7.69-10.0	S
O–H	Alcohols, Pheno	ols			
	Free		3650-3600	2.74-2.78	m
	H-Bonded		3400-3200	2.94-3.12	m
	Carboxylic acids	s (2)	3300-2500	3.03-4.00	m
N–H	H Primary and secondary amines		ca. 3500	ca. 2.86	m
C≡N	· · ·		2260-2240	4.42-4.46	m
N=O	Nitro (R–NO ₂)		1600-1500	6.25-6.67	S
			1400-1300	7.14-7.69	S
C–X	Fluoride		1400-1000	7.14-10.0	S
	Chloride		800-600	12.5-16.7	S
	Bromide, lodide		<600	>16.7	S

(1) s = strong, m = medium and w = weak

(2) note that the -OH absorption of solid carboxylic acids which run as a nujol mull can be difficult to see as they maybe very broad.

PERIODIC TABLE

